



How to register for the Disability Support Services consultation



Published: January 2025

About this Easy Read



This Easy Read is about how to register for community consultation workshops on Disability Support Services.



Register means to say you want to do something.



Consultation workshops are when we:



- bring people together in a group
- talk to people about something important
- ask people questions.



In this document **consultation workshops** will be called **workshops**.



You can find out more about the workshops here:

www.disabilitysupport.govt.nz/consultation



This website is not in Easy Read.





The consultation is being run by Disability Support Services with assistance from:

- All is for All
- others.



Where it says **we** this means the people running the workshops.



You might like to ask a support person to support you to register.

How do I register?



To register for a workshop you can either:

• fill out the form on this website:



www.research.net/r/dssregistration

• email:





• text:

021 0841 5035



• phone:

021 0841 5035



This phone number will cost money to call.



phone

can ask when you:



or

• email.



We will ask you questions when you register.

If you need support to register you



This is so we know which workshop to put you in.



We will only ask for the information about you that we need to know.



The information we ask you for will be:

- kept private
- seen only by the team organising the workshops.



We have a privacy statement that tells you more about what we do with information about you.



The information in the privacy statement is in the form at:





We are making an Easy Read of the privacy statement which will be added to the form.



The workshops have a limit to the number of people who can come to them.



This is so that everyone is:

- safe
- comfortable.



If you register on the website the form will say if a workshop is full.



When you register you will be contacted in 1 day by:

• phone

or



email.



This is to tell you the workshop you are going to.



The people you will talk to when you register are:

• Grace

or



• Rebecca.

What happens if I am going to an in-person workshop?



We will send you the information about your in-person workshop when you have registered.



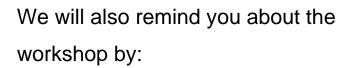
This information will be the:

- date
- time
- place.









• phone

or

email.



It is important to tell us if you find out you cannot come to the workshop.



If you want to ask us questions you can:

• phone:

021 0841 5035





dssconsultation@allisforall.com

What happens if I am going to an online workshop?



To be part of an online workshop you will need your own device like:



- an iPad
- a computer
- a tablet.



We will use **Zoom** for the workshops.




Zoom is a programme that is used to:

- talk to people
- show video of the people you are talking to.



We will send you the information about your online workshop when you have registered.





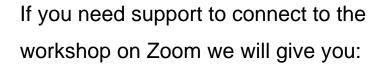


This information will be:

- a link to a calendar with the:
 - o date
 - o time
- a link to the Zoom meeting
- how to log in to the online workshop on Zoom
- the rules for the workshop.







- an email address
- a phone number.



We will also remind you about the workshop by:

- phone
- text

or

email.





If you want to ask us questions you can:

• phone:

021 0841 5035

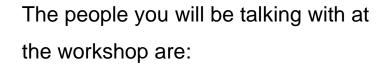


• email:

dssconsultation@allisforall.com

Who will I be talking with at the workshop?









- Grace
- Rebecca
- Ben





- Latifa
- Chelsea



Arohanui.



There may be other people at the workshop on the day.

We will tell you who they are.



This information has been written by All is for All.



It has been translated into Easy Read by the Make it Easy Kia Māmā Mai service of People First New Zealand Ngā Tāngata Tuatahi.



The ideas in this document are not the ideas of People First New Zealand Ngā Tāngata Tuatahi.



All images used in this Easy Read document are subject to copyright rules and cannot be used without permission.



Make it Easy uses images from:



- Photosymbols
- Change Images



Huriana Kopeke-Te Aho



SGC Image Works



- T Wood
- Studio Rebeko
- Inga Kramer.